SERIES Controller

Eurotherm



Melt Pressure Indicator/Controller
Specification Sheet

- Easy to integrate and use in new and legacy applications
- Fast-acting alarms to protect against overpressure
- Responsive, precision PID control with overshoot inhibit
- Easy, effective auto-tune
- Universal + strain gauge inputs
- Second input for differential pressure indication / control
- Analogue retransmission
- Easy and flexible configuration via PC software or front panel
- Modbus RTU digital communications
- High visibility three colour LED display
- Wipedown, customizable front fascia
- High reliability and quality
- Three year warranty

The Invensys Eurotherm piccolo™ P304i Melt Pressure indicator and P304c controller offer versatile solutions with advanced features and a wide range of hardware options that make them ideal for all types of plastic processing. Both units have a 50ms sample rate to give the fast-acting control and alarm functionality required in the plastics industry. The P304c controller provides outstanding control performance in an affordable package for a wide variety of pressure sensors.

Input/output flexibility

A strain gauge or process linear input is standard with an optional strain gauge input for differential pressure control, or a universal input for remote setpoint. Up to two opto-isolated DC linear outputs are available for control or retransmission along with one standard logic input for alarm reset/acknowledge or zero calibration of sensor. An additional four logic inputs may be selected for remote activation of functions like auto/manual mode selection and increase/ decrease of power output.

The display

A custom, dual-line 5-digit display provides a complete view of the process while a horizontal bar graph gives clear visual indication of the process input. The status of alarms, outputs, active setpoint and engineering units are represented with clear beacons on the front of the unit.

Configuration

The P304 is fully software configurable using iTools PC configuration and parameter monitoring. iTools provides the ability to edit, store and 'clone' complete controller configurations as well as data logging and process monitoring capability.

Ideal for:

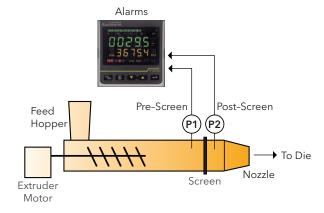
 All types of plastic processing applications including extrusion and injection molding

P304i Melt Pressure Indicator

The P304i is a fully programmable indicator with a single input configured for melt pressure measurement and the choice of wiring either strain gauge or amplified transducers to the unit. An optional second input provides an additional facility for differential pressure measurement if required.

The update time for each channel is 50ms to respond to very fast processes. To provide full process measurement, the second input can be configured for either Thermocouple or RTD temperature measurement.

Three preconfigured and ready to use alarms are associated to the process to detect high and low pressure conditions. A flexible alarm strategy enables shutdown of extruder at dangerous pressure levels.



P304c Melt Pressure Controller

The P304c Melt Pressure Controller provides accurate pressure or differential pressure control, ideal for plastic applications.

A clear display shows the main PV value along in the main area with a secondary variable beneath. The process input is also shown with a 35 point bar graph. Up to 24 dedicated LED beacons are further included to provide the operator with good visibility of the whole process status.

Accurate PI/PID control for Die Pressure gives fast and constant closed loop pressure control to give excellent process performance. Pre-tuning and adaptive selftuning algorithms further ensure good tuning of the control without the need for specific operator expertise.

A remote setpoint option, which can be either voltage or current, enables setpoint generation by a master controller or PLC. A wide range of control and retransmission linear outputs can also be selected without the use of hardware jumpers.

Specification

General

Environmental performance

Temperature limits operation: 0 to 50°C (32 to 122°F) -20 to 70°C (-4 to 158°F) Storage: Humidity limits operation: 0 to 85% RH non condensing

Panel sealing: IP55

<2000 metres Altitude: Atmospheres: Not suitable for use in explosive or corrosive

atmosphere

Electromagnetic compatibility (EMC)

Compliant with the European Emissions and immunity:

Directive 2004/108/CE according to Product

Standard EN 61326-1

Electrical safety

(BS EN61010): Installation cat. II; Pollution degree 2

INSTALLATION CATEGORY II

The rate impulse voltage for equipment on nominal 230V mains is 2500V.

POLLUTION DEGREE 2

Normally, only non-conductive pollution occurs. Occasionally, however, a temporary conductivity caused by condensation shall be expected.

Physical

Panel mounting: 1/4 DIN Weight: 650g 92W x 92Hmm Panel cut-out dimensions: Panel depth: 128mm

Operator interface

LED Type:

Main PV display: 5 digits, green, 13.3mm high Secondary display: 5 digits, amber, 10.7mm high

Bar graph: 35 segments, green with 3% resolution Status beacons: 4 engineering units, 3 alarms, 18 active status beacons, including

engineering units and alarms

Power requirements

100 to 230V ac 50/60Hz Main power supply: Power supply variation: 100 to 230V ac 50/60Hz $\pm 15\%$

Max 22VA at 50Hz; Max 27VA at 60Hz Power consumption:

Optional power supply: 24V ac/dc

From 14 to 30V ac Power supply variation:

From 14 to 32V dc

Max 18VA at 24V ac 50/60Hz; Power consumption:

Max 12W at 24V dc

Approvals

CE. cUL RoHS 2

Transmitter Power Supply TPSU (optional on P304i)

Rating: 24V dc ±2% 1.5 W From input / output Isolation:

Communications

Serial communications option

Modbus RTU slave Protocol:

Transmission standard: EIA485

Process Variable Input

Series mode rejection:

Strain gauge input: From 340 to 5000Ω bridge

Sensitivity:

Connection: 4 or 5-wire (5 uses internal shunt)

Excitation: 10V ±7%

Calibration accuracy: ±0.1% fsv ±1 digit @ 25°C ±1°C -25/125% of full scale (approx. 10/50mV) Input span: 0-5V dc, 0-10V dc, 0-20mA, 4-20mA Linear input:

Sample rate: 50 ms (typical) Resolution: 4000 counts/12 bits

Zero balance: ±25% of full scale (approximately ±10mV) <300 ppm/K of full span for current, voltage Drift with temperature:

and strain gauge input Common mode rejection: >120dB @ 50/60Hz >60dB @ 50/60Hz

Secondary Process Variable Input

Strain gauge input: For differential pressure calculation

Input features: See main input

Linear input: P304c only: For differential pressure or remote setpoint

Input features: See main input Thermocouple: P304i only: J, K, L, N, T, E

RTD Resistance P304i only: 3-wire Pt100, Pt500

Input impedance: $>1M\Omega$ for thermocouple input

 $<10\Omega$ for linear current input $>165k\Omega$ for linear voltage input

Sample rate temperature input: 100, 200, 500 or 1000ms

Main Analogue Output

P304i: PV retransmission Function: P304c: Control output

Configurable between: Rating: 0/10 VDC, min. load 5kΩ

-10/+10 VDC, min. load $5k\Omega$ 0/5 VDC min. load $5k\Omega$ 0/20 mA, max. load 500Ω 4/20 mA, max. load 500Ω

0.1% in manual mode, 0.03% in automatic Accuracy:

mode

0.1% of output span Resolution: From input / output Isolation:

Output filter: Selectable: OFF, 0.4, 1, 2, 3, 4, 5s

Secondary Analogue Output

Function: P304i: Configured as pressure or temperature input

retransmission

P304c: Acts as pressure input retransmission

Output features: See main output

Relay Output

Alarm 1-2

Туре: Form C (changeover)

Rating: 2A max @ 240V ac resistive load

Functions: Process alarm

Alarm 3

AL

Form A (normally open) 2A max @ 240V ac resistive load Type: Rating:

Functions: Process alarm

Digital Input

Reset/Cal (P304c and P304i)

Functions:

None from PV Configurable as: Alarm reset Peak reset Alarm and peak reset

Zero calibration of the primary input

Zero calibration of the primary input, alarm and

peak reset

1-2-3-4 (P304c only)

Opto-isolated from input/output Isolation: Automatic/manual control Functions: Dig In 1:

Control output value increase Dig In 2: Dig In 3: Control output value decrease

Dig In 4: Automatic to manual mode setting to zero the

control output

Software Features

Control

Number of loops:

Control loop update: 50ms (typical) Control types: PI/PID

Modes: Auto, manual, forced manual Tune algorithm from manual mode. Autotune: Adaptive algorithm in auto mode

Transducer calibration

Calibration types: With or without shunt resistor

Programmable from 40 to 100%, default 80% Shunt resistor:

Alarms

Number:

Absolute high & low, deviation high, Type:

low or band

Low masked on start up Auto / Manual reset

Other features

Peak monitor: Automatic stand-by: Stores high or low values

Avoids overshoot caused by temporary

process interruptions

Order codes

P304i Melt Pressure Indicator



P304i 1/4 DIN Indicator

100-230V ac VH VL 24V ac/dc

1 Function Pressure indicator

3 Second input

XXX None PV2 Linear, TC, RTD, Strain gauge

4 Options XXXX

24V dc TPSU + **SDXX** 2nd DC retransmission 24V dc TPSU + SD4X 2nd DC retransmission + RS485

5 Custom Label

XXXXX None

6 Special XXXXXX None

P304c Melt Pressure Controller



Basic Product

P304c 1/4 DIN Controller

1 Function CC Pressure controller

2 Power Supply

100-230V ac

3 Second input

XXX RSP None Analogue setpoint or second PV input (differential pressure)

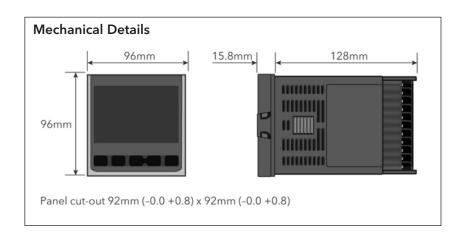
4 Options

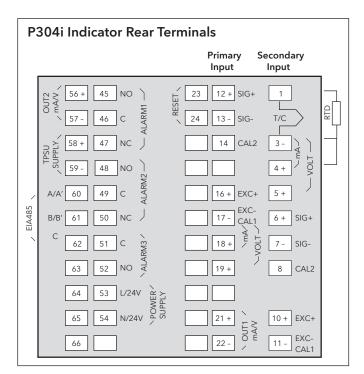
SDXX 24V dc TPSU + 2nd DC retransmission SD4L 24V dc TPSU + 2nd DC retransmission + RS485 + 4 logic inputs

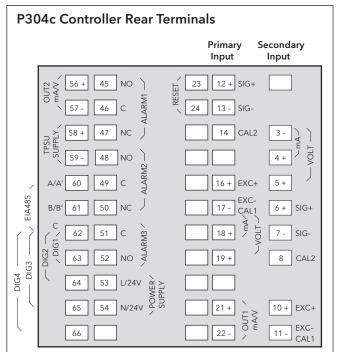
Custom Label

XXXXX None

6 Special XXXXXX None







Eurotherm: International sales and support

www.eurotherm.com

Contact Information

Eurotherm Head Office

Faraday Close, Durrington, Worthing, West Sussex, BN13 3PL

Sales Enquiries T +44 (01903) 695888 **F** 0845 130 9936 General Enquiries T +44 (01903) 268500 F +44 (01903) 265982 Worldwide Offices www.eurotherm.com/global



Scan for local contacts

© Copyright Eurotherm Limited 2013

Invensys, Eurotherm, the Eurotherm logo, Chessell, EurothermSuite, Mini8, Eycon, Eyris, EPower, EPack, nanodac, piccolo, versadac, optivis, Foxboro and Wonderware are trademarks of Invensys plc, its subsidiaries and affiliates. All other brands may be trademarks of their respective owners.

Represented by:

All rights are strictly reserved. No part of this document may be reproduced, modified, or transmitted in any form by any means, nor may it be stored in a retrieval system other than for the purpose to act as an aid in operating the equipment to which the document relates, without the prior written permission of Eurotherm Limited.

Eurotherm Limited pursues a policy of continuous development and product improvement. The specifications in this document may therefore be changed without notice. The information in this document is given in good faith, but is intended for guidance only.

 $\label{thm:continuity} \textbf{Eurotherm Limited will accept no responsibility for any losses arising from errors in this document.}$